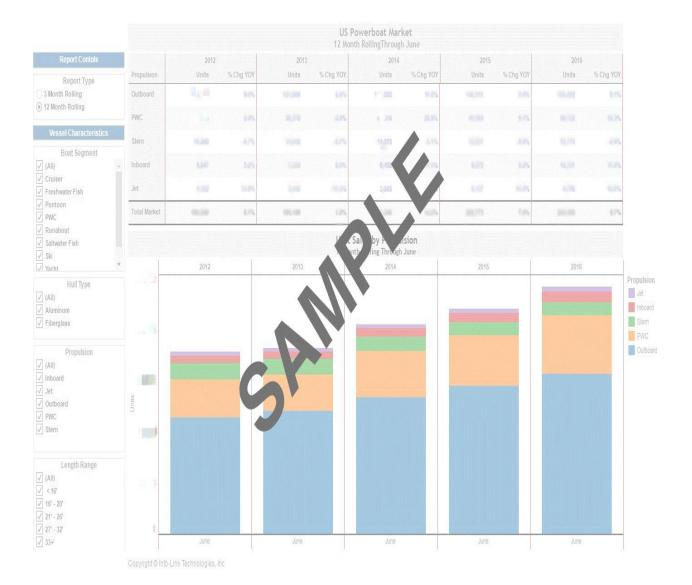


New Powerboat Registration Data User Guide



• Accessing The Data

- 1. Follow this link to the New Powerboat Registrations Page: <u>https://www.nmma.org/statistics/publications/quarterly-powerboat-inventory-</u> <u>report</u>
- 2. Log in by clicking on the red icon in the upper right hand corned of the screen: LOGIN / JOIN
- 3. After logging in select the blue icon to view the data:



4. Agree to NMMA terms of service agreement:



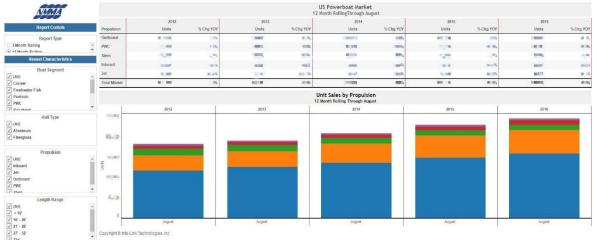
х

The entire content of this report is the exclusive property of NMMA, with all rights reserved.

No reproduction of any kind may be made without the express permission of NMMA.



5. You will now have access to the New Powerboat Registration Data I-Frame:



• Viewing Data

- 1. You can filter data by several different parameters:
 - The report controls tab will allow you to filter data by report type. Data can be viewed as 3 month rolling totals or 12 month rolling totals:



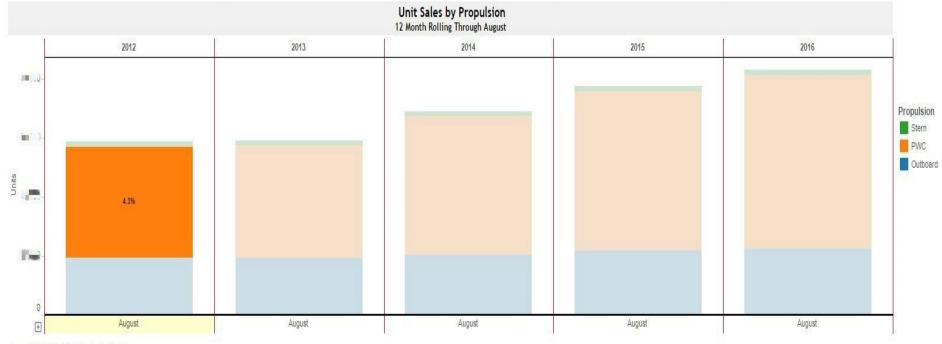
• The Vessel Characteristics tab will allow you to filter by boat segment, hull type, propulsion, and length range:

Vessel Characteristics		
Boat Segment		
✓ (All)	*	
✓ Cruiser	Hull Type	
✓ Freshwater Fish	✓ (All)	
✓ Pontoon	Aluminum	
V PWC	_ √ Fiberglass	
Duration t		
Propulsion	Length Range	
✓ (AII)	- (All)	
✓ Inboard	✓ < 16'	
✓ Jet	16' - 20'	
✓ Outboard	21' - 26'	
V PWC	27' - 32'	
CI Channel	0011	•



3. Selecting a table value or graph section will highlight filtered data in both the table and graph:

US Powerboat Market 12 Month RollingThrough August										
	2012		2013		2014		2015		2016	
Propulsion	Units	% Chg YOY	Units	% Chg YOY	Units	% Chg YOY	Units	% Chg YOY	Units	% Chg YOY
PWC	37,500	4.44	300.77		199.8	11 M.		easily,		1.91
Outboard				-	199.5	0.06	217-76	2.05	-	
Stern	100	50%.	172	E.3%	175			£ 3%	12.5	
Total Market	- N/894	1,97	1.191(3)	н н ₆		9.8%;	III IIIII	(1),20%		= 1,



Copyright @ Info-Link Technologies, Inc

• Exporting Data

1. You can export data by selecting the download icon in the bottom right portion of the I-Frame:



2. You can export data by Tableau Workbook, PDF, Crosstab (Excel Spreadsheet), Data (text file), and image. In order to view a saved Tableau Workbook you will need to download the <u>free tableau application</u> after selecting the download icon:

What's Tableau Public? Create interactive graphs, maps, dashboards and apps. Publish them anywhere on the web. Anyone can do it. And it's free.	Tableau Workbook PDF Crosstab		
Available for 📲 and 🛫 Get the App	Data Image		
	oco Share ப Download		

3. Example Crosstab export:

	2012	2 2012	2013	2013	2014	2014	2015	2015	2016	2016
	August	August								
Propulsion	Units	% Chg YOY								
PWC	XXXXX	XXXXX								
Outboard	XXXXX	XXXXX								
Stern	XXXXX	XXXXX								
Total Marke	XXXXX	XXXXX								

Contact Information

If you have any additional questions or concerns about the New Powerboat Registrations Data please contact stats@nmma.org.